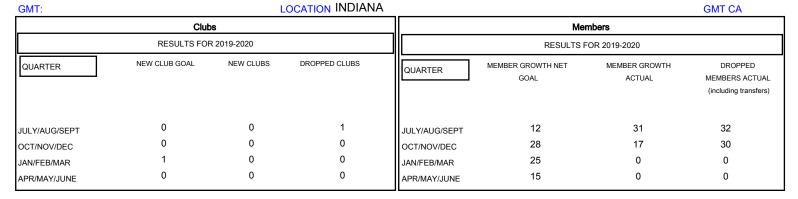
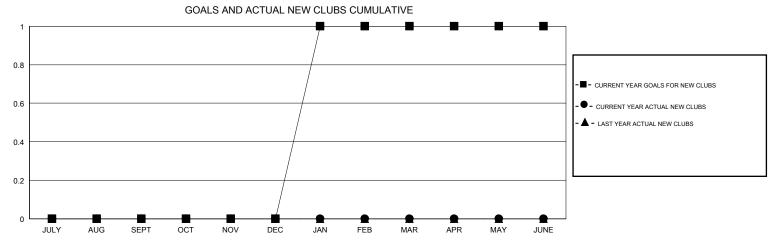
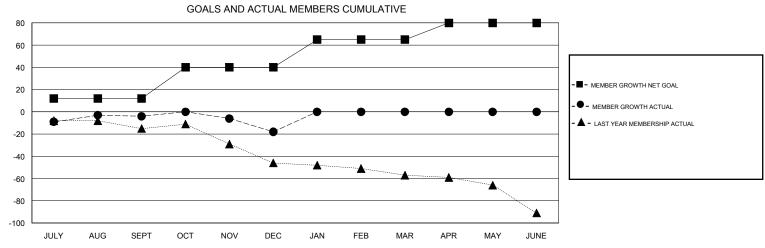
## MONTHLY MEMBERSHIP PROGRESS REPORT

## District 25 G







DROPPED CLUBS: 1  DROPPED MEMBERS		19 CLUBS OF 51 ADDED 1 OR MORE NEW MEMBERS	GENDER DISTRIBU MALE FEMALE	UTION 951 (69.82%) 411 (30.18%)	
DECEASED	15	CLICK HERE FOR CUMULATIVE MEMBERSHIP DATA	TOTAL FAMILY UNIT MEMBERS		315
CLUB CANCELLED	0		FAMILY MEMBERS PAYING HALF DUES		159
OTHER	47				159
TOTAL	62				

Results as of: 12/31/2019